Financial results: Q1 of 2022-23

June 30, 2022





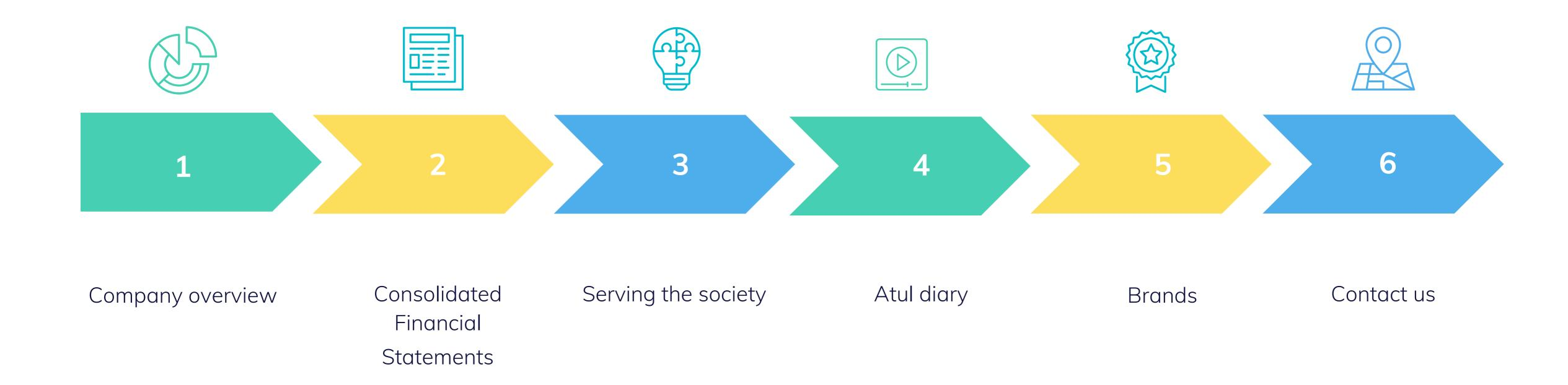
Disclaimer

Atul Ltd (Atul) may, from time to time, make written and oral forward looking statements, in addition to the statements contained in the filings of the Company with BSE Ltd and National Stock Exchange of India Ltd, and our reports to shareholders. The Company does not undertake to update any forward-looking statements that may be made from time to time by or on behalf of it.

All information contained in this presentation have been prepared solely by Atul. The Company does not accept any liability whatsoever for any loss, howsoever, arising from any use or reliance on this presentation or its contents or otherwise arising in connection therewith.



Index





Group entities





Atul Bioscience Ltd







Atul Ltd







Atul Brasil Quimicos Ltda



Atul China Ltd
















Atul Foundation



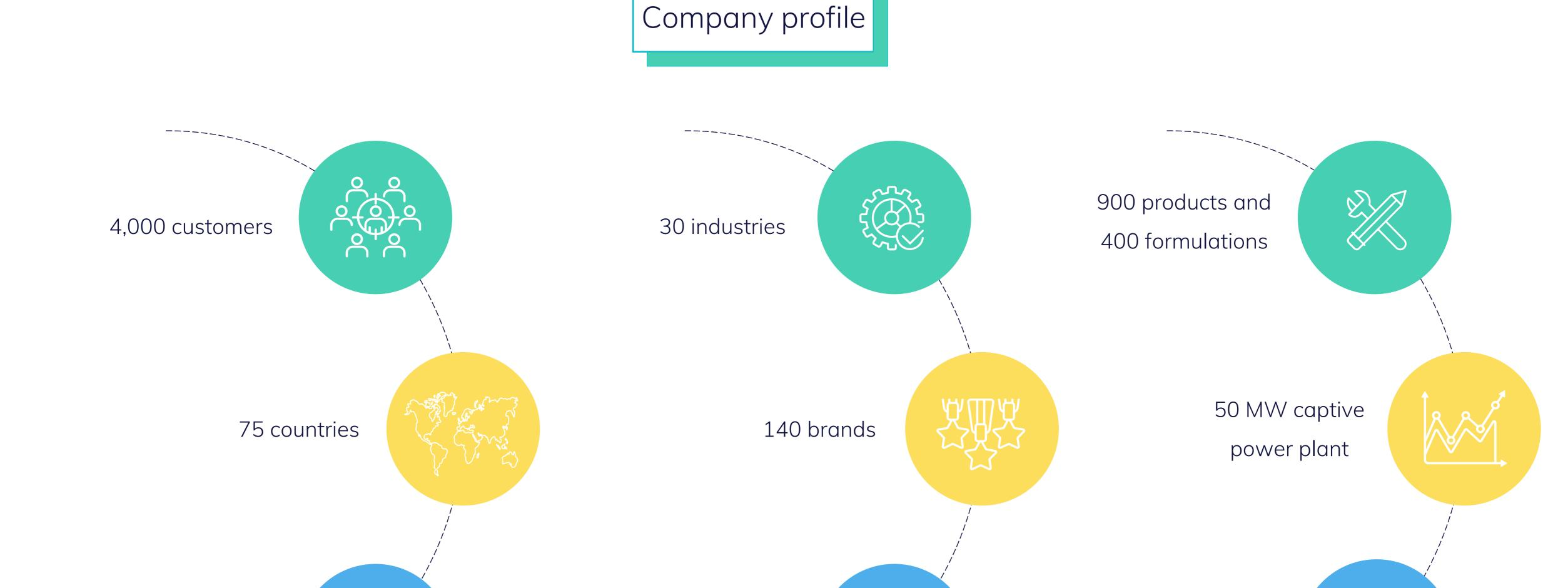






30 m³ | day

effluent treatment

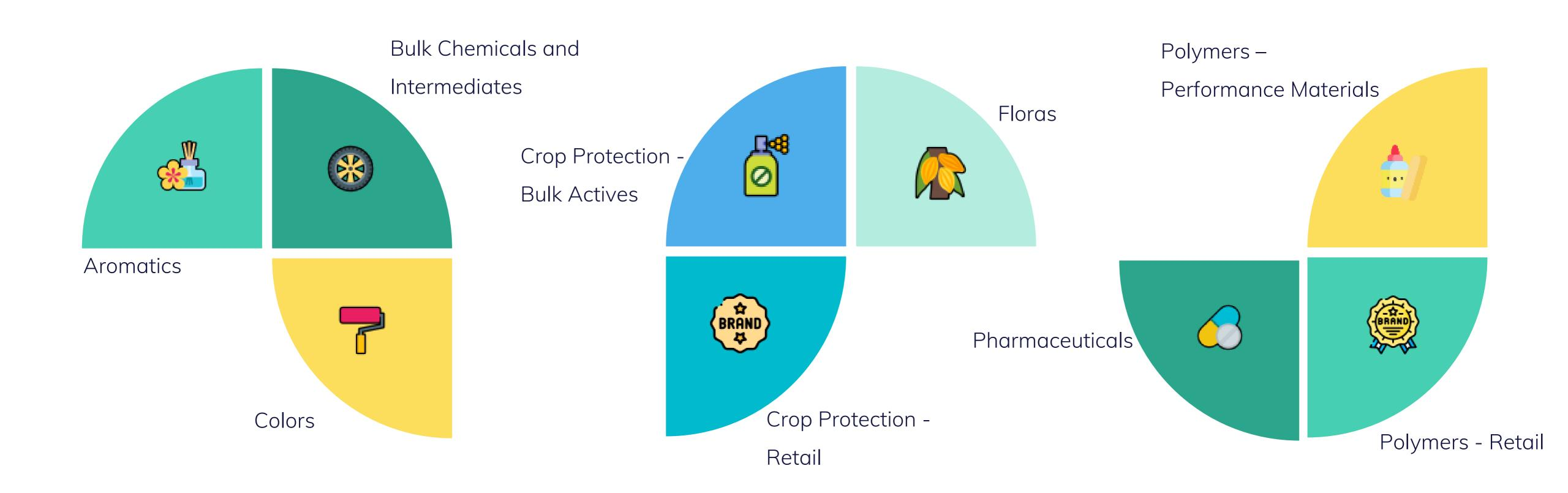


5 sales offices abroad

6 production sites in India



Businesses



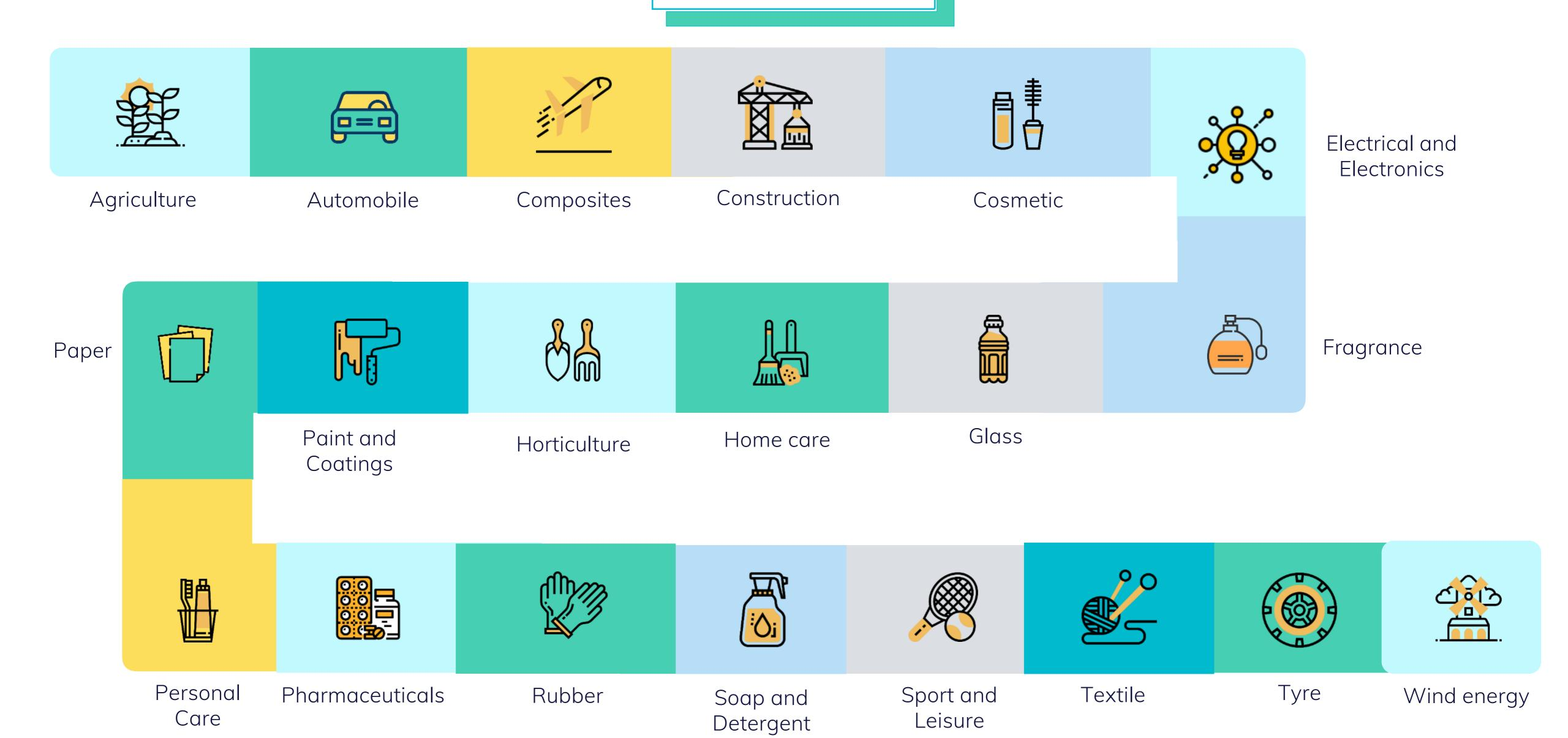


Joint ventures

Partner	Joint venture company	Holding %	Period	Product Product group(s)		
American Cyanamid	Cyanamid India	35 - 65	1961 – 1999	Agrochemicals and pharmaceuticals		
ICI	Atic	50 - 50	1955 – 1995	Textiles dyes		
Ciba-Geigy	Cibatul	65 - 35	1960 – 1998	Resins and hardeners		
Government of Rajasthan	ARDPL	74 - 26	2010	Tissue culture raised date palm plant		
Rudolf	RACL	50 - 50	2011	Textile chemicals		
Nouryon	Anaven	50 - 50	2017	Monochloroacetic acid		

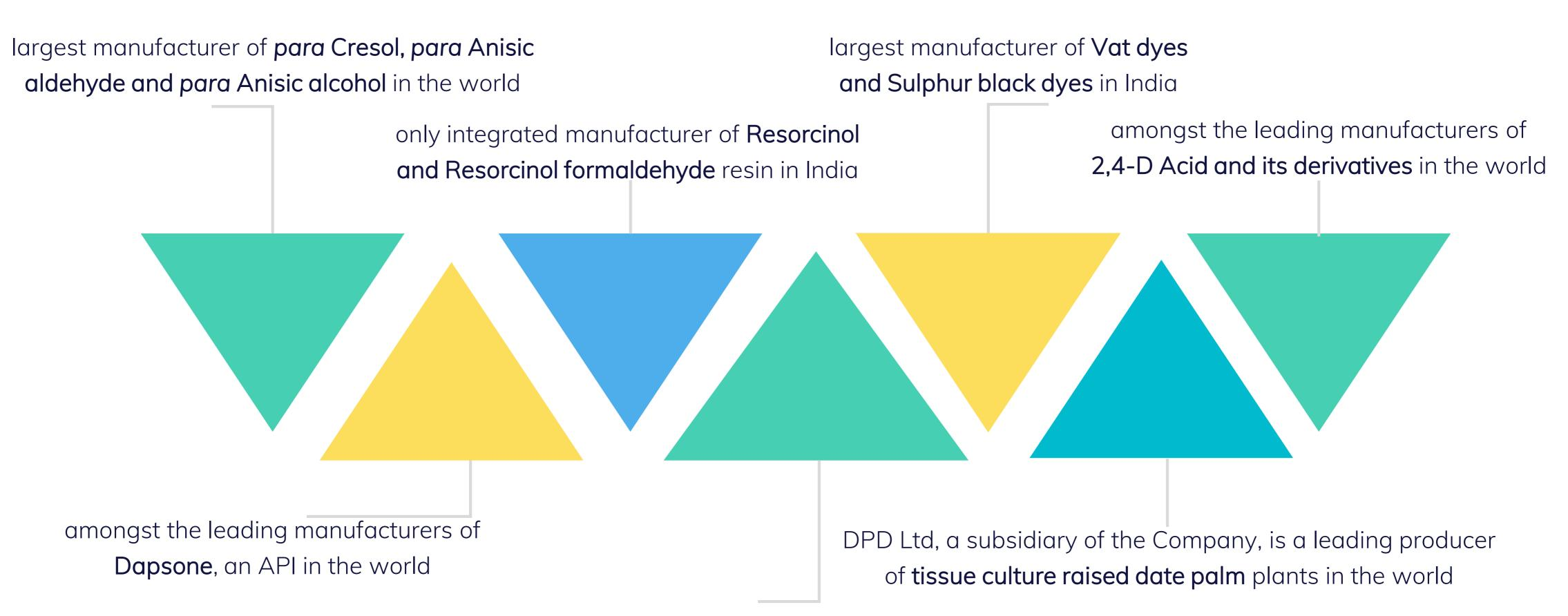


Industries served





Pioneering efforts



largest manufacturer of 3,3'-Diaminodiphenyl sulfone and 4,4'-Diaminodiphenyl sulfone in the world



Profit and loss (consolidated)

Particulars	Q1 FY 22	Q1 FY 21	YoY (%)	Q4 FY 22	QoQ (%)	
Revenue	1,477	1,080	37%	1,370	8%	
EBIDTA	270	268	1%	229	18%	
EBIDTA %	18%	25%	(7%)	17%	1%	
PBT	221	222	-	182	21%	
PBT %	15%	21%	(6%)	13%	2%	
PAT	163	165	(1%)	137	19%	
PAT %	11%	15%	(4%)	10%	1%	
EPS	56	56	-	46	22%	

- Highest quarterly sales 37% increase in sales over the same quarter last year on account of both, volume and price increase.
- PBT is lower mainly due to loss of ₹35 cr
 on account of fire in one of the plants in
 April 2022.
- Contribution margin decreased on account of high raw material, energy and freight costs.



Balance sheet (consolidated)

Particulars	June 30, 2022	March 31, 2022		
Fixed asset	2,176	2,037		
Other non-current assets	934	980		
Total non-current assets	3,110	3,017		
Inventories	1,001	864		
Trade receivables	1,025	989		
Current investments	312	559		
Other current assets	332	277		
Total current assets	2,670	2,689		
Total assets	5,780	5,706		
Equity share capital	30	30		
Other equity	4,453	4,430		
Total equity	4,483	4,460		
Non current liabilities	236	248		
Trade payables	745	635		
Other current liabilities	316	363		
Total current liabilities	1,061	998		
Total liabilities	5,780	5,706		



Segment financials (consolidated)

Particulars	Performance and Other Chemicals		Life Science Chemicals		Others			Un-allocable				
	FY 22	FY 21	YoY (%)	FY 22	FY 21	YoY (%)	FY 22	FY 21	YoY (%)	FY 22	FY 21	YoY (%)
Revenue	1,057	754	40%	485	352	38%	11	15	(27%)	-	-	-
PBT	130	156	(17%)	80	49	63%	_	4	_	11	13	(15%)
PBT %	12%	21%	(9%)	16%	14%	2%	_	27%	(27%)	_	_	_
Assets	3,213	2,342	37%	1,228	1,034	19%	173	139	24%	1,166	1,694	(31%)
Liabilities	727	544	34%	329	270	22%	31	36	(14%)	210	207	1%

- High revenue growth in both the reporting segments due to good demand and better price realisation.
- High energy cost and freight have impacted profitability of Performance and Other Chemicals segment.
- 63% growth in the Life Science Chemicals segment mainly due to better margins in Crop Protection Business.



Serving the society

Education: access to digital learning



Renovated and converted a hall at Kalyani Shala into a computer laboratory:

✓ beneficiary: primary students will now have access to the laboratory equipped with 24 computers

Health: Sampoorna project



Sampoorna project: to address the challenges caused by anaemia and the nutritional needs of adolescent girls and women:

- ✓ reached out to 1,400 women across nine villages in Gujarat through 13 camps
- ✓ provided counselling on nutrition and healthy eating habits
- ✓ distributed iron and folic acid medicines



Serving the society

Relief: joining hands in times of need



Carried out relief work in the flood affected areas in Valsad, Gujarat:

- 9,645 food packages
- 1,300 water bottles
- 40 tarpaulin sheets
- 15 raincoats

Conservation: promoting green energy



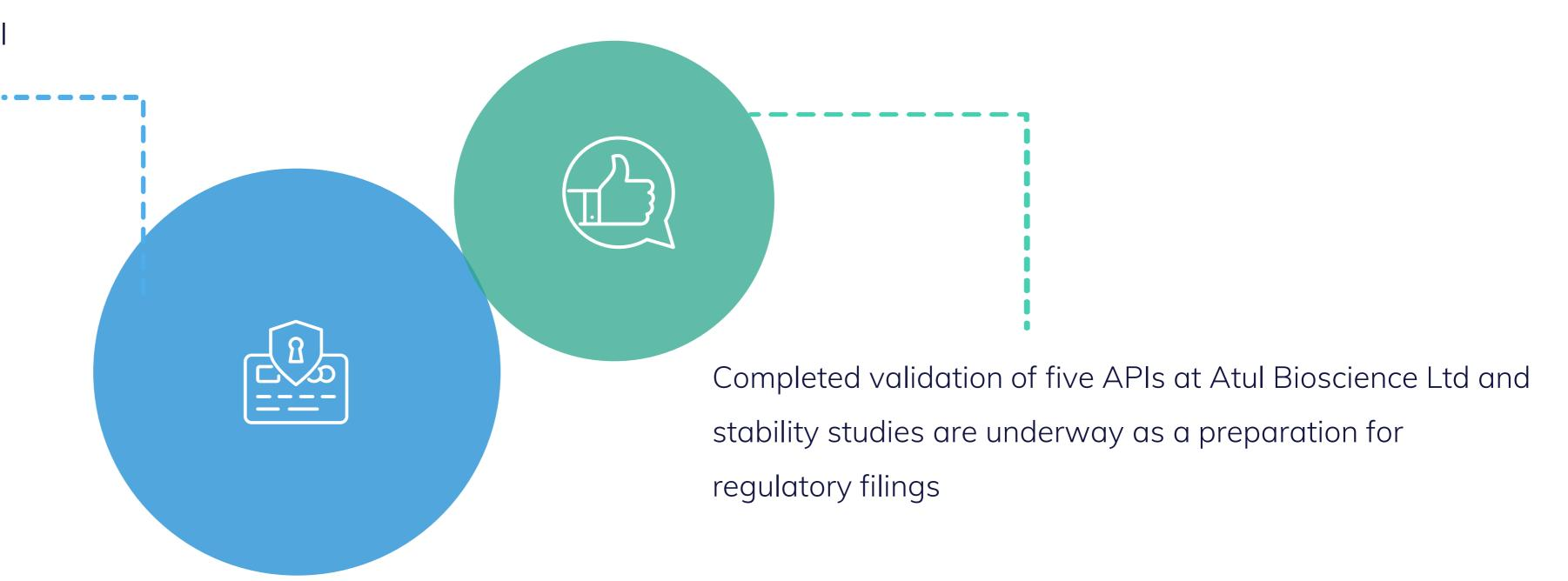
Distributed 15 solar lights to street vendors of Valsad, Gujarat to enable them to continue their work late in the evening



New product launch | development

Crop Protection Business developed a novel herbicide composition. The Indian Patent

Office granted a patent titled 'A ternary herbicide composition and method of use thereof' for the invention.





Exhibitions | Events



Polymers – Performance Materials Business participated in **Paint India 2022** exhibition in Mumbai.



Aromatics and Bulk Chemicals and Intermediates Businesses participated in **Chemspec 2022** exhibition in Germany.



Accreditation | Certification



Atul was awarded the **highest contributor to the national exchequer** in Valsad region on July 1, 2022, (GST day) by the Central GST and Excise Commissionerate, Surat.



Atul was recognised as the first runner-up at the All India Kaizen Competition (2021-22) in the 'Energy Conservation' category.



Building, plants or sites





Ground-breaking ceremony held for an expansion project at DPD Ltd in Somerset, United Kingdom.




Our brands

















Our brands



insecticides

herbicides

bio-stimulants

fungicides







CONEO 71

Hardstok

LOXO

BLATGRAFISH TO TO



Contact us







Atul Ltd
Atul 396 020, Gujarat
India
investors@atul.co.in | (+91 2632) 230000

